# schooltool. Schooltool Mobile Application

### **Installation**

On your mobile device, search for the school**tool** Mobile application and click on the Install button.

- Android device Play Store
- iphone App Store



### **Logging In**

**URL (Uniform Resource Locator)**: provided by your School District

- Bath CSD
- https://gst3.schooltool.com/Bath/Default.aspx

Username: schooltool user name

- Parents email address
- Students & Staff your school email address


Password: schooltool password

 Password provided to you by your District or password you have currently been using on schooltool website

**Stay Logged In:** Slide to right to turn "on". Remembers your login and password

#### Log in Button

**NOTE:** Must use the school**tool** web page to change your password (i.e., on a computer or laptop).



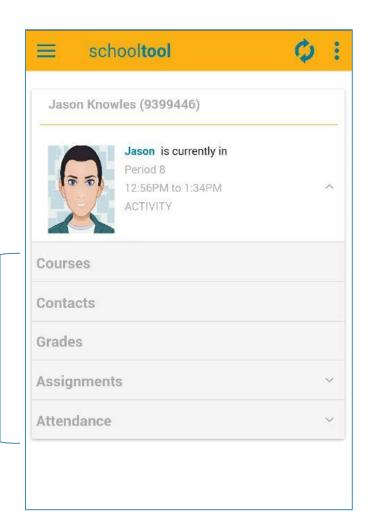
### **Navigation – My Home**

Displays student(s) attached to the login credentials.

- Student name and ID
- Photo (if available) of student
- Current class criteria:
  - o Period
  - o Start and end time
  - o Course name

Navigation buttons and Icons – displays access to:

- Courses
- Contacts
- Grades
- Assignments
- Attendance



### **Navigation – Action Bar**

Icons displayed at top of App screen



#### **My Home**

Student Name

Course

Contacts

Grades

Assignments

Attendance

Notifications

Tap Menu icon

<OR>

Swipe to right

Tap outside of menu to close

#### Refresh

Refresh data on mobile device

Tap to refresh data

#### **Options**

Settings

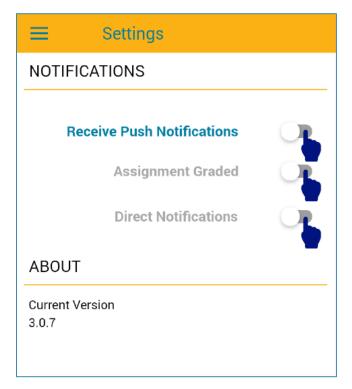
Help Sign Out

Tap to select app options

### **Options – Settings – Notifications**

Tap to the right or swipe the slider right to turn an option "on"

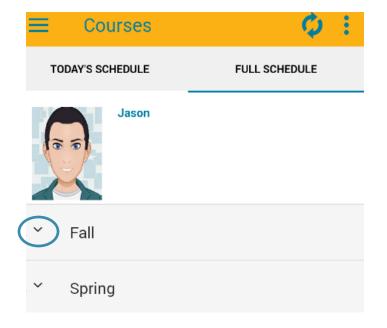
- Receive Push Notifications
  - Turns "on" when Assignment Graded or Direct Notification are turned "on"
- Assignment Graded
  - Receive a notification when teacher has entered a grade for student's assignment
- Direct Notifications
  - Receive direct notification from student's teacher(s). \*Depends on District policy – may not be available in all Districts.

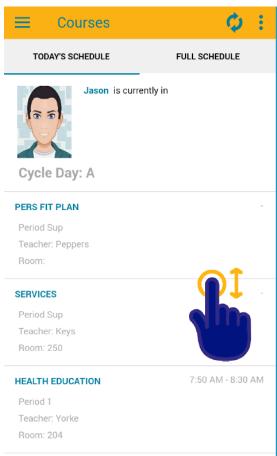


### <u>Courses</u>

**Today's Schedule:** Displays today's schedule. Swipe up and down to view today's schedule.

**Full Schedule:** Tap up and down arrows to open and close semesters.

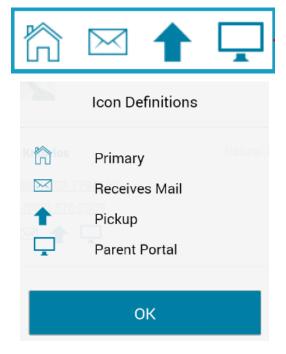


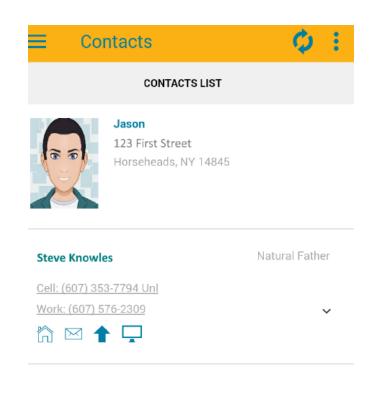


### **Contacts**

Displays contacts associated with student

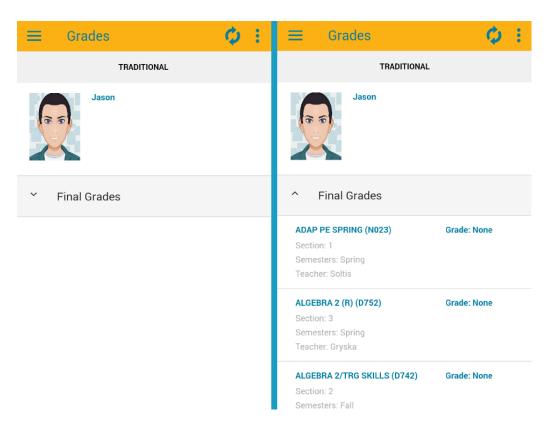
Click on relationship icons to open definitions.





# **Grades**

Click on dropdown arrow next to Final Grades to view Grades.



### **Assignments**

Most recent assignments appear at the top

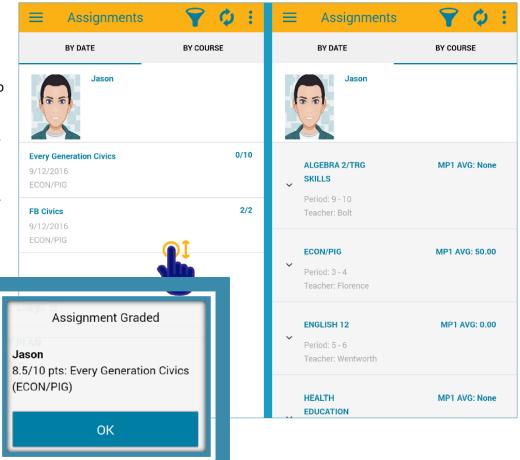
You can view assignments **By Date** and **By Course**. Slide up and down to view.

**By Course**: Tap on drop down arrow to view details.



**Filter Icon**: Tap to open. Allows you to select a specific marking period.

Pop-up notifications will appear from time to time as Assignments are graded during the Marking period. Note: "Assignment Graded" must be turned "on" in Settings.



# **Attendance**

**Daily:** Shows all absences ordered by date.

**Course:** Shows course absences not attached to daily Attendance. Tap "Show All Course Absences" to see all Absences in a course.

